Name of the Tool

Department of Statistics and Programme Implementation, Government of West Bengal

Home Page



Logo





URL

http://www.dospiwb.org.in/site.php

Subject

Statistics – West Bengal

Accessibility

Free

Language

English

Publisher

D.O.S.P.I.

Brief History

It was created in February' 2012. Department of Statistics & Programme Implementation (DOSPI) has completed four years of functioning.

Scope and Coverage

It provides information on statistical data of the key indicators according to individual district. Different key activities are discussed here including the plans, programmes and commissions.

Kind of Information

District statistical indicators are listed here. After clicking on each district, different indicators can be seen with respective statistical data, given in tabular format. Such as, 'employment in Hooghly' gives the following result:

Employment							
	2011						
8	-1	Male	Female				
Work Participation Rate (W.B.) over	Rural	62.48 (57.19)	17.78 (19.35)				
total Population-2011	Urban	58.36 (56.84)	13.77 (15.35)				
% of Main Worker (W.B.) over total	Rural	51.09 (44.03)	8.94 (8.14)				
Population-2011	Urban	53.42 (51.18)	9.85 (10.89)				
% of Marginal Worker (India) over total	Rural	11.39 (13.16)	8.84 (11.21)				
Population-2011	Urban	4.94 (5.66)	3.92 (4.46)				
% of Agricultural Labourers (W.B.) over Rural Population-2011		23.08 (27.90)	9.72 (4.46)				
No. of registration during the year through employment exch. (2004)	0.	365515 (5240422)	178954 (2365402)				
No.of Placement effected during 2004		5	5 (314)				

Names of different officials are given. Contact detail of directorates of district wise statistical offices are given also. Examples are given below:

SL NO.	Regional Offices/ DISTRICT	ADDRESS IN FULL WITH PIN CODE OF DISTRICT STATISTICAL OFFICE	Telephone No (Office)	EMAIL-ID
01	Darjeeling	34/A, Makalu Lodge, Belombre Road (Below Dhirdham Temple) P.O.& Dist. – Darjeeling, Pin. – 734 101	03542-253039	adstatdarjeeling@gmail.com pbauri99@gmail.com
02	Jalpaiguri	New Collectorate Building, P.O. & Dist. Jalpaiguri, Pin. – 735 101	03561-230672	baes.jal@gmail.com pbauri99@gmail.com

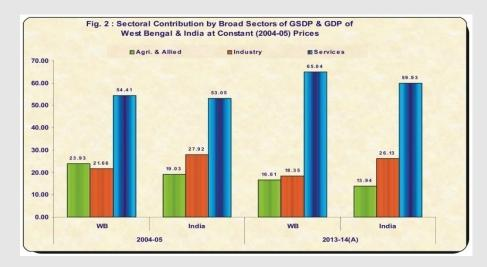
<u>Directorate:</u> Bureau of Applied Economics & Statistics:

Director-in-Charge: Sri Tapas Kr. Debnath

P.A. to Director: Sri Ajit Kr. Mukhopadhyay
P.A. to Director: Sri Biplab Bandopadhyay

Key activities can be seen here with statistical information. Those activities include State Strategic Statistical Plan (SSSP), 13th finance commission, Twenty Point Programme (TPP), 6th economic census, housing statistics under U.S.H.A, agriculture statistics, economic review, industrial statistics, National Sample Survey (NSS), statistical handbook etc.

Statistical representation can also be seen as shown below:



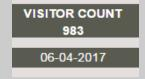
Administrative calendars of previous years are given with month wise activities including specific details.

Publications are given here and can be downloaded too.

	PUBLICATIONS			
TITLE	YEAR	TYPE	CATERGORY	DOWNLOAD
State Domestic product and District Domestic Product of West Bengal	2013-14	Publication	STATE DOMESTIC PRODUCT	0

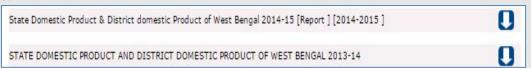
Special Features

- ➤ District wise key indicators' statistical data can be downloaded. Current news can be downloaded in PDF format.
- > Visitors can post their feedback.
- ➤ Hyperlinks of related websites are given here, eg: West Bengal Finance Department, Ministry of Statistics & Programme Implementation(MoSPI), Govt. of India, EGIYE BANGLA Official Website of Government of West Bengal.
- > Visitor count and date can be seen in the website as shown below:



Arrangement Pattern

In case of state economy, reports are arranged in descending chronological order like:



Annual reports are arranged year wise as shown below:

Annual Administrative Report 2015-16

Annual Administrative Report 2013-14 [Report] [2013-14]

Annual Administrative Report 2014-15 [2014-15] [Report]

Remarks

It gives different types of statistical data upto 2016 and provides information on economic activities of Government of W.B. which focus on the current trends of suggesting suitable policy intervention.

Comparable Tools

➤ WestBengalstat (http://www.westbengalstat.com/default.aspx)

Date of Access

6th April' 2017.